

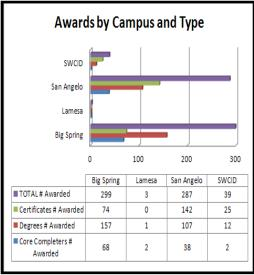
Howard College makes every effort to help our students reach their maximum potential by integrating core concepts of critical thinking into our daily business and our classrooms. We have varied educational opportunities available to meet the ever-changing needs of all learners through our four campuses.

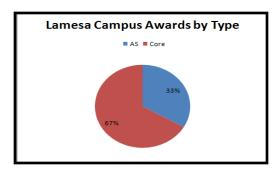
2009-2010

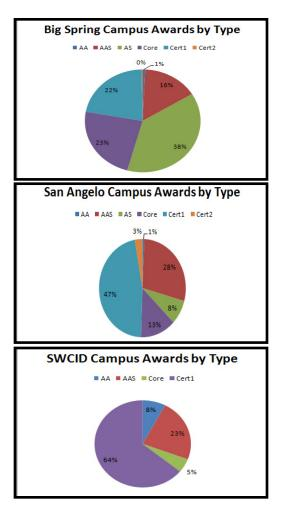
District Awards by Type

Core	# of Degrees	Ceri	tificates	Total	
Completers Awarded		Awarded 1		Awarded	
110 277		241		628	
2009-2010					
Graduation & Persistence Rates					
	I	Howard	SWCID	State Avg	
Graduation &	&				
Persistence Rate		36.3%	34.2%	6 41.5%	
Entering Cohort 2002					
2 0 1	·	22.10/	10.00/	11.00/	
3-yr Graduation Rate		23.1%	18.8%	11.0%	
Entering Col	hort 2005				
T		44.1%	10.9%	20.00/	
Transfers		44.1%	10.9%	29.0%	
Entering Col	hort 2003				
Non-Transfer Completers		9.4%	32.6%	8.1%	
Non Completers		46.5%	56.5%	63.0%	

2009-2010 Degrees Awarded







Excellence

Licensure Rate 2008 Pass rate for programs whose graduates are required to pass a licensure exam to practice in a field: Cosmetology: 94% Nurse, Registered: 93% Dental Hygienist: 100% Nurse, LVN: 100% Respiratory Care: 100% Criminal Justice: 100% Radiologic Technology: 100% Emergency Medical Services: 63% Nail Technician/Specialist and Manicurist: 100%

Significant Recognitions 2009

Number of members of Phi Theta Kappa:	225
Number of students eligible	
for Phi Theta Kappa membership:	428

Success Trend

