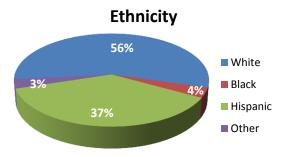
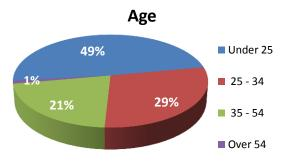
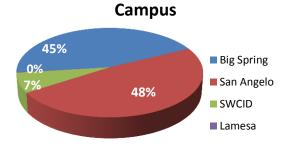
Howard College - Graduating Student Survey 2012 - All Responses

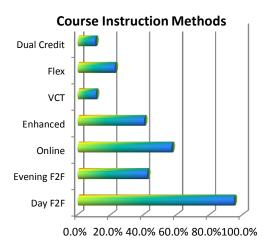
347 Students responded; 559 Total Degree or Certificate Graduates for 2011/12 (not including Core) - Response 62%

Answer Options Response Co					
Percent					
Gender	20.11	100			
Male	29.4%	102			
Female	70.6%	245			
Ethnicity					
White, Non-Hispanic	56.2%	195			
Black, Non-Hispanic	3.5%	12			
Hispanic	37.2%	129			
Asian/Pacific Islander	0.9%	3			
American Indian	0.3%	1			
Non Resident	0.0%	0			
Other	2.0%	7			
Age					
17 & under	1.4%	5			
18-20	20.5%	71			
21-24	26.8%	93			
25-34	28.8%	100			
35-44	13.0%	45			
45-54	8.4%	29			
55-64	1.2%	4			
65+	0.0%	0			
Primary Campus					
Big Spring	44.4%	154			
San Angelo	48.1%	167			
SWCID	7.2%	25			
Lamesa	0.3%	1			
Please select the instruction methods for your course	work (sel	ect ALL			
OPTIONS THAT APPLY):					
Daytime Face-to-Face (regular 16-week semester)	94.8%	256			
Evening Face-to-Face (regular 16-week semester)	42.2%	114			
Online or WebCT Course (course COMPLETELY Online)	57.0%	154			
WebCT Enhanced Course (Both face-to-face and online)	40.4%	109			
VCT Course (Virtual College of Texas online course)	11.1%	30			
Flex-Entry Course (shorter than the regular 16 week semester)	22.6%	61			
Dual Credit/Concurrent/Early Admissions	10.7%	29			
Degree/Certificate					
Associate in Arts	4.3%	15			
Associate in Applied Arts	0.6%	2			
Associate in Applied Science	38.0%	132			
Associate in Science	23.1%	80			
Certificate	34.0%	118			

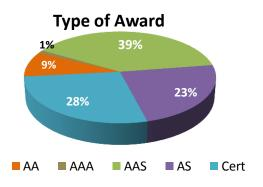


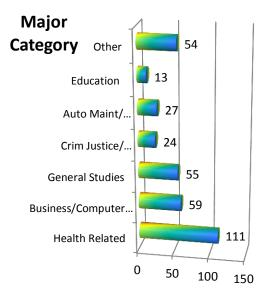




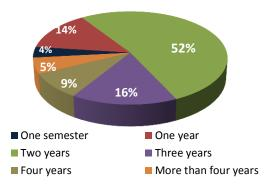


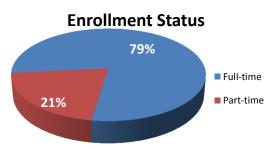
lajor of study		
Accounting	3.2%	11
Agribusiness	1.2%	4
Automotive Maintenance Technician	1.4%	5
Basic Computer Knowledge	0.0%	0
Building Construction Technology	1.4%	5
Business	2.9%	10
Business Administration	0.6%	2
Business Management	3.2%	11
Business Specialization in Accounting	0.3%	1
Chemical Dependency Counseling	1.2%	4
Child & Family Development Studies	1.2%	4
Child Care	0.6%	2
Computer Aided Drafting Technology	0.3%	1
Computer Info Systems-Info Management	1.4%	5
Computer Info Systems-Networking	0.6%	2
Computer Info Systems-PC Maintenance	1.4%	5
Computer Information Systems	0.6%	2
Computer Science	0.6%	2
Corrections and Correctional Science	0.6%	2
Cosmetology	11.8%	41
Cosmetology Nail Specialist	0.3%	1
Criminal Justice	5.2%	18
Criminal Justice Studies	1.2%	4
Dental Hygiene	2.3%	8
Dental Laboratory Technology	2.0%	7
Education	3.7%	13
EMT - Paramedic	0.3%	1
General Studies	15.9%	55
Graphic Arts Technology	0.3%	1
Health Care Management	0.3%	1
Health Information Technology	1.4%	5
Industrial Production Technology	1.2%	4
Interpreter Training	1.4%	5
Management Information Systems	0.0%	0
Medical Assistant	1.4%	5
Nursing	15.0%	52
Office Administration	0.6%	2
Office Technology	0.0%	0
Paraprofessional in Deaf Education	0.0%	0
Pre-Nursing	1.2%	4
Pre-Radiology Tech	0.0%	0
Psychology	1.2%	4
Radiologic Technology	2.0%	7
Respiratory Care	2.3%	8
Surgical/Operating Room Technician	0.6%	2
Vocational Nursing	3.5%	12
Welding Technology	1.4%	5
ow long have you been at our college?		
One semester	2.0%	7
One year	11.8%	41
Two years	48.4%	
,		168
Three years	20.7%	72
Four years	8.6%	30
More than four years	8.4%	29
our primary enrollment status while attending our		,
	79.1%	265
	74 1%	265
Full-time (12 or more hours each term enrolled) Part-time (less than 12 hours each term enrolled)	20.9%	70





How Long Enrolled Here?

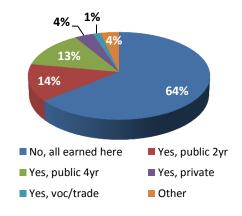




For the program you are completing, were any of the credits earned from another college?							
No, they were all earned here 64.2% 21							
Yes, from a public two-year college	13.7%	46					
Yes, from a public four-year college	13.4%	45					
Yes, from a private college/university	3.6%	12					
Yes, from a vocational/trade school	1.5%	5					
Other (see responses below)	3.6%	12					
2 year technical college							
body shop							
BTEC England							
Community College of the Air Force, ASU, AMU, CLEP/ DANTES Tests,							
High-school duel credit program	High-school duel credit program						
McMurry University							
Midland College							
san Antonio college							
Tarrant County College							
technical college							
University of Phinoex							
Wayland Baptist University							

What was your primary reason for attending college	?	
Get a job	17.0%	57
Improve skills for a current job/get better job	20.6%	69
Earn a one-year certificate	10.7%	36
Earn a two-year degree	28.7%	96
Earn a four-year degree	12.2%	41
Personal Enrichment	10.7%	36
Did you work while attending Howard College/SWCI	D?	
No, did not work	37.9%	127
Yes, 0 - 9 hours per week	6.3%	21
Yes, 10 - 30 hours per week	25.7%	86
Yes, 31 - 40 hours per week	15.5%	52
Yes, more than 40 hours per week	14.6%	49
What are your current employment plans?		
I plan to continue working in the same job I had prior to	27.2%	91
I plan to work in a job I recently obtained.	16.7%	56
I am currently looking for a job.	31.0%	104
I do not plan to work outside the home.	0.6%	2
I have not yet formulated my employment plans.	24.5%	82
If you currently have or will be starting a job to what	extent is i	t related
to your area of study?		
Directly related	57.6%	193
Somewhat related	23.0%	77
Not related	19.4%	65

Credits Earned elsewhere?



of graduating students **35.8%** earned some of their
credits elsewhere

Primary Reason for Attending?



of graduating students

over 60% worked while attending

Howard College/SWCID

of graduating students are **55.5%** either looking for a job or
have not formulated plans

No, not at this time. Yes, I plan to re-enroll at Howard College. Yes, I plan to re-enroll at Howard College. Yes, I plan to enroll at another college. I 4.0% Yes, I plan to enroll at another college. I am currently undecided. I 7.0% Texes I plan to enroll at another college. I am currently undecided. I 7.0% Texes I plan to enroll at another college. I am currently undecided. I 7.0% What college will you be attending? Abilene Christian University Angelo State University I 27.7% Afe Baylor University I 2.4% I 2.	Do you currently have plans for additional education	2	
Yes, I plan to re-enroll at Howard College. Yes, I have already enrolled at another college. Yes, I plan to enroll at another college. Yes, I plan to enroll at another college. I a mourrently undecided. Yes, I plan to enroll at another college. I am currently undecided. Yes, I plan to enroll at another college. I am currently undecided. Yes, I plan to enroll at another college. I am currently undecided. Angelo State University Angelo State University I a.4% Angelo State University I a.4% I am currently undersity I a.4% I am currently undersity I a.4% I am currently university I a.5% I am currently university I a.6% I am currently university I a.6% I am currently university I a.6% I am currently university I am current university I am currently university I am currently university I am currently university I am currently university I am cu			
Yes, I have already enrolled at another college. Yes, I plan to enroll at another college. I am currently undecided. I 7.0% I am currently undecided. I 7.0% What college will you be attending? Abilene Christian University Angelo State University O.0% I Exas A&M University I 2.4% I Exas State University I 4.5% I Exas State University I 4.5% I Exas State University I 4.5% I College University I 5.7% I 30 I College University I 6.0% I College University I 7.4% I College University I 6.0% I College University I 6.0% I College University I 6.0% I College University University University University Online University I College University Univers	No, not at this time.		70
Yes, I plan to enroll at another college. 27.5% 92 I am currently undecided. 17.0% 57 What college will you be attending? Abilene Christian University 1.4% 2 Angelo State University 0.0% 0 Texas A&M University 2.4% 2 Texas State University 2.4% 2 Texas State University 14.5% 12 Univ of Texas - Austin 6.0% 5 Univ of Texas - Permian Basin 13.3% 11 Univ of North Texas 1.2% 1 West Texas A&M University 2.4% 2 Other (please specify) 41.6% Undecided 15.7% 13 UT Arlington 4.8% 4 McMurry University 3.6% 3 Park University 3.6% 3 Park University 3.6% 3 Stephen F Austin 2.4% 2 Texas Christian University 2.4% 2 Texas Christian University 2.4% 2 University of Texas- San Antonio 2.4% 2 University of Texas- San Antonio 2.4% 2 Marillo College 1.2% 1 Art Institute of Dallas, TX 1.2% 1 Blinn College 1.2% 1 Court Reproting Institute of Dallas, TX 1.2% 1 Galludet University and CSUN 1.2% 1 Court Reproting Institute of Dallas, TX 1.2% 1 Blinn College 1.2% 1 Court Reproting Institute of Dallas, TX 1.2% 1 Sam Houston State University 1.2% 1 San Antonio 1.2% 1 Sul Ross State University 1.2% 1 University of Maryland-Asia 1.2% 1 University of Mew mexico 1.2% 1 University of Mew mexico 1.2% 1 University of New mexico 1.2% 1 University of Oklahoma 1.2% 1	Yes, I plan to re-enroll at Howard College.	20.6%	69
I am currently undecided. 17.0% 57 What college will you be attending? Abilene Christian University 1.4% 2 Angelo State University 0.0% 0 Texas A&M University 2.4% 2 Texas State University 14.5% 12 Univ of Texas - Austin 6.0% 5 Univ of Texas - Austin 6.0% 5 Univ of North Texas 1.2% 1 Univ of North Texas 1.2% 1 West Texas A&M University 2.4% 2 Other (please specify) 41.6% Undecided 15.7% 13 UT Arlington 4.8% 4 McMurry University 3.6% 3 Odessa College 3.6% 3 Park University 2.4% 2 Tarleton State University 2.4% 2 University of Texas - Anatonio 2.4% 2 University of Texas - Anatonio 2.4% 2 Texas Christian University 1.2.4% 2 Texas Christian University 2.4% 2 Texas Christian University 1.2.4% 1 Art Institute of Dallas, TX 1.2% 1 Galludet University and CSUN 1.2% 1 Sam Houston State University 1.2% 1 Sul Ross State University 1.2% 1 Sul Ross State University 1.2% 1 University of Meximon 1.2% 1 University of New mexico 1.2% 1 University of New mexico 1.2% 1 University of Oklahoma 1.2% 1	Yes, I have already enrolled at another college.	14.0%	47
I am currently undecided. 17.0% 57 What college will you be attending? Abilene Christian University 1.4% 2 Angelo State University 0.0% 0 Texas A&M University 2.4% 2 Texas State University 14.5% 12 Univ of Texas - Austin 6.0% 5 Univ of Texas - Austin 6.0% 5 Univ of North Texas 1.2% 1 Univ of North Texas 1.2% 1 West Texas A&M University 2.4% 2 Other (please specify) 41.6% Undecided 15.7% 13 UT Arlington 4.8% 4 McMurry University 3.6% 3 Odessa College 3.6% 3 Park University 2.4% 2 Tarleton State University 2.4% 2 University of Texas - Anatonio 2.4% 2 University of Texas - Anatonio 2.4% 2 Texas Christian University 1.2.4% 2 Texas Christian University 2.4% 2 Texas Christian University 1.2.4% 1 Art Institute of Dallas, TX 1.2% 1 Galludet University and CSUN 1.2% 1 Sam Houston State University 1.2% 1 Sul Ross State University 1.2% 1 Sul Ross State University 1.2% 1 University of Meximon 1.2% 1 University of New mexico 1.2% 1 University of New mexico 1.2% 1 University of Oklahoma 1.2% 1	Yes, I plan to enroll at another college.	27.5%	92
What college will you be attending? Abilene Christian University 1.4% 2 Angelo State University 2.7.7% 46 Baylor University 0.0% 0 Texas A&M University 2.4% 2 Texas State University 2.4% 2 Texas State University 14.5% 12 Univ of Texas - Austin 6.0% 5 Univ of Texas - Austin 6.0% 5 Univ of Texas - Permian Basin 13.3% 11 Univ of North Texas 1.2% 1 West Texas A&M University 2.4% 2 Other (please specify) 41.6% Undecided 15.7% 13 UT Arlington 4.8% 4 McMurry University 3.6% 3 Park University 3.6% 3 Park University 3.6% 3 Park University 2.4% 2 Texas Christian University 2.4% 2 Texas Christian University 2.4% 2 University of Texas- San Antonio 2.4% 2 Wayland Baptist University in Plainview 2.4% 2 Amarillo College 1.2% 1 Art Institute of Dallas , TX 1.2% 1 Galludet University and CSUN 1.2% 1 Franklin University 1.2% 1 Galludet University and CSUN 1.2% 1 Court Reproting Institute of Dallas 1.2% 1 Franklin University 1.2% 1 Galludet University and CSUN 1.2% 1 Midland College 1.2% 1 Amassage school 1.2% 1 Sam Houston State University 1.2% 1 Sam Houston State University 1.2% 1 Sam Houston State University 1.2% 1 San Antonio 1.2% 1 Sul Ross State University 1.2% 1 Sul Ross State University 1.2% 1 University of Maryland-Asia 1.2% 1 University of Mew mexico 1.2% 1 University of Mew mexico 1.2% 1 University of New mexico 1.2% 1	•	17.0%	57
Abilene Christian University			
Angelo State University 27.7% 46 Baylor University 0.0% 0 Texas A&M University 2.4% 2 Texas State University 2.4% 2 Texas State University 14.5% 12 Univ of Texas - Austin 6.0% 5 Univ of Texas - Permian Basin 13.3% 11 Univ of North Texas 1.2% 1 West Texas A&M University 2.4% 2 Other (please specify) 41.6% Undecided 15.7% 13 UT Arlington 4.8% 4 McMurry University 3.6% 3 Odessa College 3.6% 3 Park University 3.6% 3 Stephen F Austin 2.4% 2 Tarleton State University 2.4% 2 University of Texas - San Antonio 2.4% 2 Wayland Baptist University in Plainview 2.4% 2 Amarillo College 1.2% 1 Blinn College 1.2% 1 Court Reproting Institute of Dallas, TX Franklin University 1.2% 1 Galludet University and CSUN 1.2% 1 Galludet University and CSUN 1.2% 1 Galludet University and CSUN 1.2% 1 Midland College 1.2% 1 Court Reproting Institute of Dallas 1.2% 1 Galludet University and CSUN 1.2% 1 Midland College 1.2% 1 Sam Houston State University 1.2% 1 Sun Ross State University 1.2% 1 University of Maryland-Asia 1.2% 1 University of Maryland-Asia 1.2% 1 University of Mississippi 1.2% 1		1.4%	2
Baylor University			
Texas A&M University			_
Texas State University	,		
Texas Tech University			
Univ of Texas - Austin 6.0% 5 Univ of Texas - Permian Basin 13.3% 11 Univ of North Texas 1.2% 1 West Texas A&M University 2.4% 2 Other (please specify) 41.6% Undecided 15.7% 13 UT Arlington 4.8% 4 McMurry University 3.6% 3 Odessa College 3.6% 3 Park University 4.4% 2 Tarleton State University 2.4% 2 Tarleton State University 2.4% 2 Texas Christian University 2.4% 2 University of Texas- San Antonio 2.4% 2 Wayland Baptist University in Plainview 2.4% 2 Marillo College 1.2% 1 Art Institute of Dallas, TX 1.2% 1 Blinn College 1.2% 1 Court Reproting Institute of Dallas 1.2% 1 Franklin University and CSUN 1.2% 1 Galludet University and CSUN 1.2% 1 Midland College 1.2% 1 Midland College 1.2% 1 Sam Houston State University 1.2% 1 San Antonio 1.2% 1 Sul Ross State University 1.2% 1 Univ of Texas - San Antonio 1.2% 1 University of Maryland-Asia 1.2% 1 University of Maryland-Asia 1.2% 1 University of Maryland-Asia 1.2% 1 University of New mexico 1.2% 1 University of Oklahoma 1.2% 1	·		
Univ of Texas - Permian Basin 13.3% 11			
Univ of North Texas 1.2% 1			_
West Texas A&M University 2.4% 2 Other (please specify) 41.6% Undecided 15.7% 13 UT Arlington 4.8% 4 McMurry University 3.6% 3 Odessa College 3.6% 3 Park University 3.6% 3 Stephen F Austin 2.4% 2 Tarleton State University 2.4% 2 Texas Christian University 2.4% 2 Wayland Baptist University in Plainview 2.4% 2 Wayland Baptist University in Plainview 2.4% 2 Art Institute of Dallas, TX 1.2% 1 Art Institute of Dallas, TX 1.2% 1 Blinn College 1.2% 1 Court Reproting Institute of Dallas 1.2% 1 Franklin University 1.2% 1 Galludet University and CSUN 1.2% 1 Midland College 1.2% 1 Midland College 1.2% 1 Midland College 1.2% 1			
Undecided			1
Undecided 15.7% 13 UT Arlington 4.8% 4 McMurry University 3.6% 3 Odessa College 3.6% 3 Park University 3.6% 3 Stephen F Austin 2.4% 2 Tarleton State University 2.4% 2 University of Texas- San Antonio 2.4% 2 Wayland Baptist University in Plainview 2.4% 2 Amarillo College 1.2% 1 Art Institute of Dallas, TX 1.2% 1 Court Reproting Institute of Dallas 1.2% 1 Franklin University 1.2% 1 Galludet University and CSUN 1.2% 1 Galludet University and CSUN 1.2% 1 Midland College 1.2% 1 Midland College 1.2% 1 Sam Houston State University 1.2% 1 Sam Houston State University 1.2% 1 Sam Houston State University 1.2% 1 Sam Antonio 1.2% 1 Sul Ross State University 1.2% 1 University of Mew Mexico 1.2% 1 University of Maryland-Asia 1.2% 1 University of New Mexico 1.2% 1		2.4%	2
UT Arlington 4.8% 4 McMurry University 3.6% 3 Odessa College 3.6% 3 Park University 3.6% 3 Stephen F Austin 2.4% 2 Tarleton State University 2.4% 2 University of Texas- San Antonio 2.4% 2 Wayland Baptist University in Plainview 2.4% 2 Art Institute of Dallas, TX 1.2% 1 Blinn College 1.2% 1 Court Reproting Institute of Dallas 1.2% 1 Galludet University and CSUN 1.2% 1 CCC in Cheyenne WY 1.2% 1 Midland College 1.2% 1 Midland College 1.2% 1 Sam Houston State University 1.2% 1 Sam Houston State University 1.2% 1 San Antonio 1.2% 1 San Antonio 1.2% 1 Sul Ross State University 1.2% 1 University of New Mexico 1.2% 1 University of Maryland-Asia 1.2% 1 University of Maryland-Asia 1.2% 1 University of New mexico 1.2% 1 University of Oklahoma 1.2% 1	., , , , , ,		1
McMurry University 3.6% 3 Odessa College 3.6% 3 Park University 3.6% 3 Stephen F Austin 2.4% 2 Tarleton State University 2.4% 2 Texas Christian University 2.4% 2 University of Texas- San Antonio 2.4% 2 Wayland Baptist University in Plainview 2.4% 2 Marillo College 1.2% 1 Art Institute of Dallas, TX 1.2% 1 Blinn College 1.2% 1 Court Reproting Institute of Dallas 1.2% 1 Franklin University 1.2% 1 Galludet University and CSUN 1.2% 1 LCCC in Cheyenne WY 1.2% 1 Midland College 1.2% 1 Midland College 1.2% 1 Sam Houston State University 1.2% 1 San Antonio 1.2% 1 St. Mary's University 1.2% 1 Sul Ross State University 1.2% 1 Univ of New Mexico 1.2% 1 University of Mex Mexico 1.2% 1 University of Mississippi 1.2% 1 University of New mexico 1.2% 1 University of New mexico 1.2% 1 University of New mexico 1.2% 1 University of Oklahoma 1.2% 1			
Odessa College 3.6% 3 Park University 3.6% 3 Stephen F Austin 2.4% 2 Tarleton State University 2.4% 2 Texas Christian University 2.4% 2 University of Texas- San Antonio 2.4% 2 Wayland Baptist University in Plainview 2.4% 2 Amarillo College 1.2% 1 Art Institute of Dallas, TX 1.2% 1 Blinn College 1.2% 1 Court Reproting Institute of Dallas 1.2% 1 Franklin University 1.2% 1 Galludet University and CSUN 1.2% 1 LCCC in Cheyenne WY 1.2% 1 Midland College 1.2% 1 Midland College 1.2% 1 Sam Houston State University 1.2% 1 Sam Houston State University 1.2% 1 Sul Ross State University 1.2% 1 Univ of New Mexico 1.2% 1 University of Maryland-Asia 1.2% 1 University of Maryland-Asia 1.2% 1 University of New mexico 1.2% 1 University of New mexico 1.2% 1 University of Oklahoma 1.2% 1			
Park University 3.6% 3 Stephen F Austin 2.4% 2 Tarleton State University 2.4% 2 Texas Christian University 2.4% 2 University of Texas- San Antonio 2.4% 2 Wayland Baptist University in Plainview 2.4% 2 Amarillo College 1.2% 1 Art Institute of Dallas, TX 1.2% 1 Blinn College 1.2% 1 Court Reproting Institute of Dallas 1.2% 1 Franklin University 1.2% 1 Galludet University and CSUN 1.2% 1 LCCC in Cheyenne WY 1.2% 1 Midland College 1.2% 1 Midland College 1.2% 1 Sam Houston State University 1.2% 1 Sam Antonio 1.2% 1 St. Mary's University 1.2% 1 Sul Ross State University 1.2% 1 Univ of New Mexico 1.2% 1 University of Maryland-Asia 1.2% 1 University of New mexico 1.2% 1 University of New mexico 1.2% 1 University of New mexico 1.2% 1 University of Oklahoma 1.2% 1			
Stephen F Austin Tarleton State University 2.4% 2 Texas Christian University 2.4% 2 University of Texas- San Antonio 2.4% 2 Wayland Baptist University in Plainview 2.4% 2 Amarillo College 1.2% 1 Art Institute of Dallas, TX 1.2% 1 Blinn College 1.2% 1 Court Reproting Institute of Dallas Franklin University 1.2% 1 Galludet University and CSUN LCCC in Cheyenne WY 1.2% 1 Midland College 1.2% 1 Midland College 1.2% 1 Sam Houston State University 1.2% 1 Sam Antonio St. Mary's University 1.2% 1 Univ of New Mexico University of Maryland-Asia University of Maryland-Asia University of New mexico University of New mexico 1.2% 1 University of New mexico 1.2% 1 University of New mexico 1.2% 1 University of Oklahoma 1.2% 1			
Tarleton State University 2.4% 2 Texas Christian University 2.4% 2 University of Texas- San Antonio 2.4% 2 Wayland Baptist University in Plainview 2.4% 2 Amarillo College 1.2% 1 Art Institute of Dallas, TX 1.2% 1 Blinn College 1.2% 1 Court Reproting Institute of Dallas 1.2% 1 Franklin University 1.2% 1 Galludet University and CSUN 1.2% 1 LCCC in Cheyenne WY 1.2% 1 Midland College 1.2% 1 Midland College 1.2% 1 Sam Houston State University 1.2% 1 San Antonio 1.2% 1 Sul Ross State University 1.2% 1 Univ of New Mexico 1.2% 1 University of Maryland-Asia 1.2% 1 University of New mexico 1.2% 1 University of New mexico 1.2% 1 University of New mexico 1.2% 1 University of Oklahoma 1.2% 1			
Texas Christian University 2.4% 2 University of Texas- San Antonio 2.4% 2 Wayland Baptist University in Plainview 2.4% 2 Amarillo College 1.2% 1 Blinn College 1.2% 1 Court Reproting Institute of Dallas, TX 1.2% 1 Franklin University 1.2% 1 Galludet University and CSUN 1.2% 1 LCCC in Cheyenne WY 1.2% 1 Midland College 1.2% 1 Midland College 1.2% 1 Sam Houston State University 1.2% 1 Sul Ross State University 1.2% 1 University of Maryland-Asia 1.2% 1 University of New mexico 1.2% 1 University of Oklahoma 1.2% 1	·		
University of Texas- San Antonio Wayland Baptist University in Plainview Amarillo College Art Institute of Dallas, TX Blinn College 1.2% 1 Court Reproting Institute of Dallas Franklin University Galludet University and CSUN LCCC in Cheyenne WY Midland College 1.2% Midland College 1.2% Midland College 1.2% 1 Sam Houston State University San Antonio St. Mary's University 1.2% Univ of New Mexico University of Maryland-Asia University of New mexico 1.2% University of Oklahoma 1.2% 1 LCCC LCCC in Cheyenne WY LCCC			
Wayland Baptist University in Plainview Amarillo College 1.2% 1 Art Institute of Dallas, TX 1.2% 1 Blinn College 1.2% 1 Court Reproting Institute of Dallas Franklin University 1.2% 1 Galludet University and CSUN LCCC in Cheyenne WY 1.2% 1 Midland College 1.2% 1 Midland College 1.2% 1 Sam Houston State University 1.2% 1 St. Mary's University 1.2% 1 Univ of New Mexico 1.2% 1 University of Maryland-Asia 1.2% 1 University of New mexico 1.2% 1 University of Oklahoma 1.2% 1			
Amarillo College 1.2% 1 Art Institute of Dallas, TX 1.2% 1 Blinn College 1.2% 1 Court Reproting Institute of Dallas 1.2% 1 Franklin University 1.2% 1 Galludet University and CSUN 1.2% 1 LCCC in Cheyenne WY 1.2% 1 massage school 1.2% 1 Midland College 1.2% 1 Midland College 1.2% 1 Sam Houston State University 1.2% 1 St. Mary's University 1.2% 1 Sul Ross State University 1.2% 1 Univ of New Mexico 1.2% 1 University of Maryland-Asia 1.2% 1 University of Maryland-Asia 1.2% 1 University of New mexico 1.2% 1	·		
Art Institute of Dallas, TX 1.2% 1 Blinn College 1.2% 1 Court Reproting Institute of Dallas 1.2% 1 Franklin University 1.2% 1 Galludet University and CSUN 1.2% 1 LCCC in Cheyenne WY 1.2% 1 massage school 1.2% 1 Midland College 1.2% 1 midwestern state university 1.2% 1 Sam Houston State University 1.2% 1 St. Mary's University 1.2% 1 Sul Ross State University 1.2% 1 Univ of New Mexico 1.2% 1 University of Maryland-Asia 1.2% 1 University of Maryland-Asia 1.2% 1 University of New mexico 1.2% 1			1
Court Reproting Institute of Dallas Franklin University 1.2% 1 Galludet University and CSUN LCCC in Cheyenne WY 1.2% 1 massage school 1.2% 1 Midland College 1.2% 1 midwestern state university 1.2% 1 Sam Houston State University 1.2% 1 St. Mary's University 1.2% 1 Sul Ross State University 1.2% 1 Univ of New Mexico 1.2% 1 University of Maryland-Asia 1.2% 1 University of Mississippi 1.2% 1 University of New mexico 1.2% 1 University of Oklahoma 1.2% 1			1
Franklin University 1.2% 1 Galludet University and CSUN 1.2% 1 LCCC in Cheyenne WY 1.2% 1 massage school 1.2% 1 Midland College 1.2% 1 midwestern state university 1.2% 1 Sam Houston State University 1.2% 1 St. Mary's University 1.2% 1 Sul Ross State University 1.2% 1 Univ of New Mexico 1.2% 1 University of Maryland-Asia 1.2% 1 University of Mississippi 1.2% 1 University of New mexico 1.2% 1	Blinn College	1.2%	1
Galludet University and CSUN 1.2% 1 LCCC in Cheyenne WY 1.2% 1 massage school 1.2% 1 Midland College 1.2% 1 midwestern state university 1.2% 1 Sam Houston State University 1.2% 1 St. Mary's University 1.2% 1 Sul Ross State University 1.2% 1 Univ of New Mexico 1.2% 1 University of Maryland-Asia 1.2% 1 University of Mississippi 1.2% 1 University of New mexico 1.2% 1	Court Reproting Institute of Dallas	1.2%	1
LCCC in Cheyenne WY 1.2% 1 massage school 1.2% 1 Midland College 1.2% 1 midwestern state university 1.2% 1 Sam Houston State University 1.2% 1 San Antonio 1.2% 1 St. Mary's University 1.2% 1 Sul Ross State University 1.2% 1 Univ of New Mexico 1.2% 1 University of Maryland-Asia 1.2% 1 University of Mississippi 1.2% 1 University of New mexico 1.2% 1 University of Oklahoma 1.2% 1	Franklin University	1.2%	1
massage school 1.2% 1 Midland College 1.2% 1 midwestern state university 1.2% 1 Sam Houston State University 1.2% 1 San Antonio 1.2% 1 St. Mary's University 1.2% 1 Sul Ross State University 1.2% 1 Univ of New Mexico 1.2% 1 University of Maryland-Asia 1.2% 1 University of Mississippi 1.2% 1 University of New mexico 1.2% 1	Galludet University and CSUN	1.2%	1
Midland College 1.2% 1 midwestern state university 1.2% 1 Sam Houston State University 1.2% 1 San Antonio 1.2% 1 St. Mary's University 1.2% 1 Sul Ross State University 1.2% 1 Univ of New Mexico 1.2% 1 Univ of Texas - San Antonio 1.2% 1 University of Maryland-Asia 1.2% 1 University of Mississippi 1.2% 1 University of New mexico 1.2% 1 University of New mexico 1.2% 1 University of Oklahoma 1.2% 1	LCCC in Cheyenne WY	1.2%	1
midwestern state university 1.2% 1 Sam Houston State University 1.2% 1 San Antonio 1.2% 1 St. Mary's University 1.2% 1 Sul Ross State University 1.2% 1 Univ of New Mexico 1.2% 1 Univ of Texas - San Antonio 1.2% 1 University of Maryland-Asia 1.2% 1 University of Mississippi 1.2% 1 University of New mexico 1.2% 1 University of New mexico 1.2% 1 University of Oklahoma 1.2% 1	massage school	1.2%	1
Sam Houston State University 1.2% 1 San Antonio 1.2% 1 St. Mary's University 1.2% 1 Sul Ross State University 1.2% 1 Univ of New Mexico 1.2% 1 Univ of Texas - San Antonio 1.2% 1 University of Maryland-Asia 1.2% 1 University of Mississippi 1.2% 1 University of New mexico 1.2% 1 University of Oklahoma 1.2% 1	Midland College	1.2%	1
San Antonio 1.2% 1 St. Mary's University 1.2% 1 Sul Ross State University 1.2% 1 Univ of New Mexico 1.2% 1 Univ of Texas - San Antonio 1.2% 1 University of Maryland-Asia 1.2% 1 University of Mississippi 1.2% 1 University of New mexico 1.2% 1 University of Oklahoma 1.2% 1	midwestern state university	1.2%	1
St. Mary's University 1.2% 1 Sul Ross State University 1.2% 1 Univ of New Mexico 1.2% 1 Univ of Texas - San Antonio 1.2% 1 University of Maryland-Asia 1.2% 1 University of Mississippi 1.2% 1 University of New mexico 1.2% 1 University of Oklahoma 1.2% 1	Sam Houston State University	1.2%	1
Sul Ross State University 1.2% 1 Univ of New Mexico 1.2% 1 Univ of Texas - San Antonio 1.2% 1 University of Maryland-Asia 1.2% 1 University of Mississippi 1.2% 1 University of New mexico 1.2% 1 University of Oklahoma 1.2% 1			1
Univ of New Mexico 1.2% 1 Univ of Texas - San Antonio 1.2% 1 University of Maryland-Asia 1.2% 1 University of Mississippi 1.2% 1 University of New mexico 1.2% 1 University of Oklahoma 1.2% 1			
Univ of Texas - San Antonio 1.2% 1 University of Maryland-Asia 1.2% 1 University of Mississippi 1.2% 1 University of New mexico 1.2% 1 University of Oklahoma 1.2% 1			
University of Maryland-Asia 1.2% 1 University of Mississippi 1.2% 1 University of New mexico 1.2% 1 University of Oklahoma 1.2% 1			
University of Mississippi 1.2% 1 University of New mexico 1.2% 1 University of Oklahoma 1.2% 1			
University of New mexico 1.2% 1 University of Oklahoma 1.2% 1			
University of Oklahoma 1.2% 1			
	·		

of graduates are
transferring to another
college after graduation
(Already enrolled or planning to)

of graduates responding are
transferring to ASU, Texas
Tech, or UTPB

How would you evaluate the following services which are offered on-site (in the office), on-line (web), by telephone, or at local high schools? Please answer all applicable options in which you have participated.

At the Campus (college offices)							
Answer Options	% Very Good OR Good (not incl N/A)	Very Good	Good	Poor	Very Poor	Did Not Know about Service	Does Not Apply
Admissions (application process)	98%	163	132	5	1	0	17
Registration	95%	151	137	11	3	0	16
Business Office (billing/payments)	94%	139	137	13	6	0	20
Academic Advising	95%	160	127	9	4	1	17
Library	96%	135	128	6	2	3	43
Bookstore	88%	128	137	25	10	0	18
Tutoring	89%	77	73	3	6	10	144
	On-Line (W	eb)					
Admissions (application process)	96%	100	113	6	2	2	94
Registration	93%	106	111	13	2	1	66
Business Office (billing/payments)	93%	76	105	7	2	5	100
Academic Advising	87%	63	84	10	2	10	124
Library	92%	64	89	4	2	7	124
Bookstore	82%	51	84	13	6	10	126
Tutoring	84%	46	57	2	3	14	164
HC ser	vices @ Hig	h School	s				
Admissions (application process)	93%	37	55	2	0	5	215
Registration	91%	40	44	1	0	7	197
Business Office (billing/payments)	90%	29	42	3	0	5	210
Academic Advising	90%	38	40	2	0	7	201
Library	89%	32	45	0	1	9	200
Bookstore	85%	33	39	3	1	9	204
Tutoring	85%	28	36	1	0	10	212
	By Telepho	ne					
Admissions (application process)	91%	76	93	8	4	4	130
Registration	92%	69	85	5	1	8	125
Business Office (billing/payments)	89%	66	76	10	3	4	131
Academic Advising	93%	71	78	6	1	5	130
Library	88%	45	60	4	1	9	171
Bookstore	88%	51	71	8	6	3	152
Tutoring	88%	38	47	2	3	7	192

How would you evaluate the following items related to instruction at Howard College/SWCID?								
Answer Options	% Very Good OR Good (not incl N/A)	Very Good	Good	Poor	Very Poor	Does Not Apply		
Content of courses in major	98%	179	128	5	2	6		
Class size	97%	166	145	8	0	1		
Grading / Testing	98%	148	165	4	3	0		
Availability of courses needed	94%	144	153	14	5	4		
Quality of equipment in classes and labs	95%	135	160	13	2	10		
Quantity of equipment in class and labs	94%	131	158	18	2	11		
Helpfulness of lab assistants	95%	126	123	11	1	59		
Attitude/Friendliness of instructors	98%	191	121	5	2	1		
Overall enthusiasm and knowledge of instructors	98%	195	120	2	3	0		
Instructors show interest in students' success	97%	189	120	8	3	0		
Overall quality of instruction	98%	191	122	5	2	0		

services?	?				
Very					
Good	Good	Poor	Very Poor	Did Not Know	Does Not Apply
117	133	13	3	5	48
78	130	6	2	6	97
70	94	3	1	13	138
49	75	3	2	20	170
62	97	9	1	13	137
58	67	8	7	20	159
114	127	11	7	1	59
41	75	7	5	26	165
Very Good	Good	Poor	Very Poor	Did Not Know	Does Not Apply
42	65	11	1	42	158
112	156	26	11	0	14
32	42	6	3	29	207
84	167	38	12	1	17
61	103	12	4	11	128
126	157	9	1	0	26
129	152	12	1	0	25
36	54	4	2	13	210
71	157	15	7	4	65
	4.40	24	7	6	47
92	143	24	/	U	7/
92 101	143 131	25	10	2	50
	117 78 70 49 62 58 114 41 Very Good 42 112 32 84 61 126 129 36	117 133 78 130 70 94 49 75 62 97 58 67 114 127 41 75 Very Good 42 65 112 156 32 42 84 167 61 103 126 157 129 152 36 54	117	117 133 13 3 78 130 6 2 70 94 3 1 49 75 3 2 62 97 9 1 58 67 8 7 114 127 11 7 41 75 7 5 Very Good Good Poor Very Poor 42 65 11 1 112 156 26 11 32 42 6 3 84 167 38 12 61 103 12 4 126 157 9 1 129 152 12 1 36 54 4 2	117 133 13 3 5 78 130 6 2 6 70 94 3 1 13 49 75 3 2 20 62 97 9 1 13 58 67 8 7 20 114 127 11 7 1 41 75 7 5 26 Very Good Good Poor Very Poor Very Poor Know 42 65 11 1 42 112 156 26 11 0 32 42 6 3 29 84 167 38 12 1 61 103 12 4 11 126 157 9 1 0 129 152 12 1 0 36 54 4 2 13

Please evaluate the following items relating to the ca	ampus.					
Answer Options	% Very Good OR Good (not incl N/A)	Very Good	Good	Poor	Very Poor	Does Not Apply
Campus appearance	96%	126	177	10	2	1
Classroom space for learning	96%	128	170	11	3	4
Classroom appearance	96%	123	176	13	1	3
Campus safety and security	94%	125	161	16	2	12
Conditions of buildings	97%	127	175	8	2	4
Conditions of grounds/landscaping	95%	127	170	13	2	4
Campus outdoor lighting	91%	108	161	21	5	21
Campus accessibility	96%	134	167	13	0	2
Attitude/Friendliness of Staff(Non-teaching) on campus	97%	144	156	10	0	6
Attitude/Friendliness of other students on campus	97%	111	188	7	3	7
How would you evaluate your educational experience	e at Howa	rd/SWCII	D in prep	aring y	ou in the fo	ollowing
Answer Options	% Very Good OR Good (not incl N/A)	Very Good	Good	Poor	Very Poor	Does Not Apply
Writing Skills	98%	120	159	6	0	31
Reading Skills	99%	122	160	3	0	31
Mathematical Skills	98%	117	158	3	2	36
Computer Skills	98%	126	153	6	1	30
Oral Communication	99%	139	149	2	0	26
Listening Skills	99%	144	150	4	0	18
Use of Technology	99%	134	158	1	2	21
Critical Thinking/Problem Solving/Reasoning Skills	99%	143	153	4	0	16
Working with a Team or Group	97%	139	151	8	1	17
Developing a foundation for life-long learning	98%	143	152	4	1	16