

# QUICK FACTS Financial Snapshot

## FALL 2014

As a recipient of funding from the State of Texas as well as local tax dollars, grants and donations, Howard College strives to serve our citizens across the 13 county service area as responsible stewards of the public dollar and operate in a fiscally sound manner being as efficient and effective as possible with all levels of funding available.

#### Total Revenues 13/14: \$35,682,265 Total Expenses 13/14: \$33,318,876

### **Tax Information**

Net Assessed Valuation

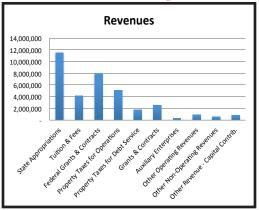
Adjusted Tax Base 2013	\$3,246,656,748
Adjusted Tax Base 2014	\$4,023,251,151

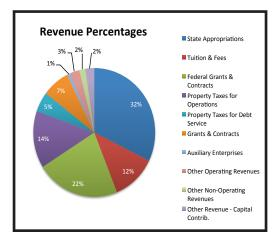
Property Tax Rates Assessed per \$100	2013-2014	
Current Operations	0.136171	
Debt Service	0.040449	
Total Effective Tax Rate	0.17662	
Taxing in Howard County only		

## **Tuition & Fees Trend Review**

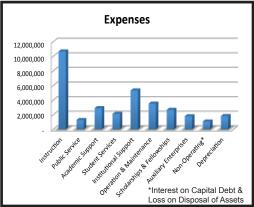
(per hour)	10/11-12/13	13/14	Fall 14	
In District	\$70	\$78	\$80	
Out of Distric	ct \$97	\$118	\$122	
Non-Resident	\$138	\$173	\$177	

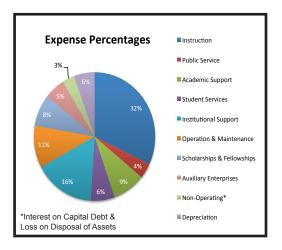
### 2013-2014 Revenue Recap





### 2013-2014 Expense Recap





### **Student Financial Aid Comparison**

Type of Aid	% Receiving Assistance
Federal & State Aid	-
(includes student loans)	64%
Scholarships	
(institutional & outside)	10%

Tuition & Fee Estimation\* Fall 2014

(12 semester credit hours including one laboratory course)

Non-Resident:	2012	106	2118	177
Out of District:	1356	106	1462	122
In District:	858	106	964	80
	Tuition	Fees	Total	SCH

#### \*SWCID Tuition & Fees

Qualified Texas deaf residents are exempt from tuition fees. Room and board charges are still applied. Out of state deaf students are charged non-resident tuition & fees at \$421 per hour. Twelve semester hours cost approximately \$5,050. Hearing students who are enrolled in the Interpreter Training Program are assessed the applicable tuition and fees based upon their residency status, paying \$421 per hour for out-of-state / international. SWCID is the only self contained and residential community college campus in the nation for deaf and hard of hearing students.

Student Success Point Funding Summary Howard College			
FY2011	FY2012	FY2013	3 Year Average
\$7,538	\$6,819	\$6,327	\$6,895