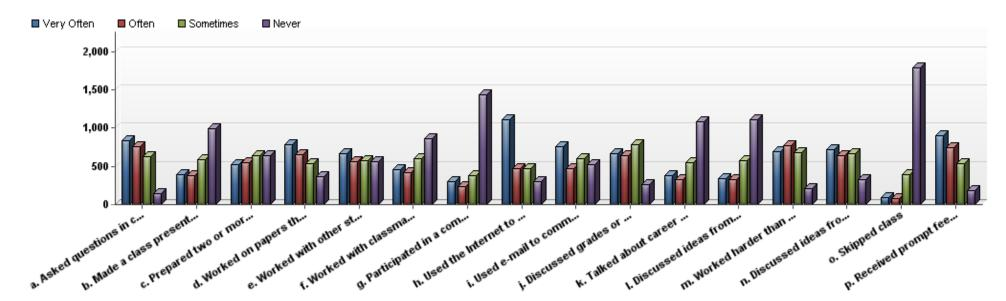
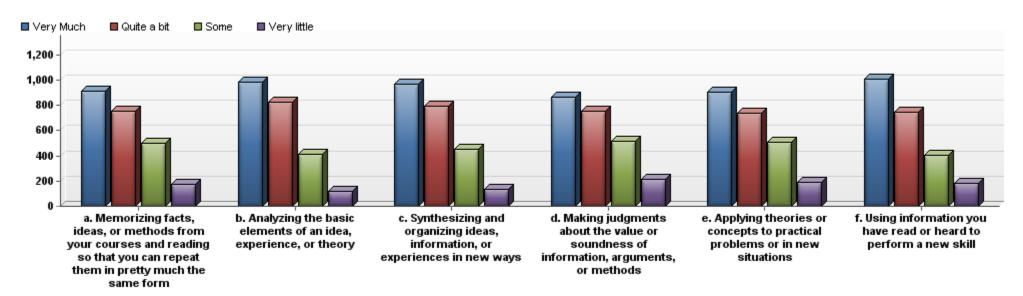
Fall 2010 - COURSE EVALUATIONS - DISTRICT-WIDE

1. In your experience with this class, during the current semester, how often did you do the following?



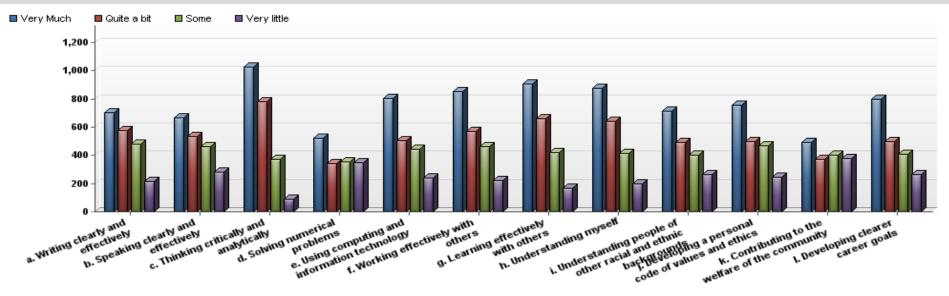
#	Question	Very Often	Often	Sometimes	Never	Responses	Mean
1	a. Asked questions in class or contributed to class discussion	841	752	621	139	2,353	2.02
2	b. Made a class presentation	395	383	583	992	2,353	2.92
3	c. Prepared two or more drafts of an assignment before turning it in	519	546	642	646	2,353	2.60
4	d. Worked on papers that require integrating ideas or information from various sources	790	655	536	372	2,353	2.21
5	e. Worked with other students on projects during class	661	566	569	557	2,353	2.43
6	f. Worked with classmates outside of class to complete the assignment	461	423	601	868	2,353	2.80
7	g. Participated in a community-based project as part of your coursework	297	240	373	1,443	2,353	3.26
8	h. Used the Internet to work on an assignment	1,108	474	474	297	2,353	1.98
9	i. Used e-mail to communicate with your instructor	752	476	603	522	2,353	2.38
10	j. Discussed grades or assignments with your instructor	673	638	779	263	2,353	2.27
11	k. Talked about career plans with your instructor	384	332	550	1,087	2,353	2.99
12	I. Discussed ideas from your readings or class with your instructor outside of class	344	323	581	1,105	2,353	3.04
13	m. Worked harder than you thought you could to meet the instructor's standards or expectations	691	771	686	205	2,353	2.17
14	n. Discussed ideas from the readings or class with others outside of class (students, family members, co-workers, etc.)	724	638	670	321	2,353	2.25
15	o. Skipped class	96	79	392	1,786	2,353	3.64
16	p. Received prompt feedback from your instructor about your performance	897	746	531	179	2,353	2.00



2. During this current semester, how much has this course emphasized the following?

#	Question	Very Much	Quite a bit	Some	Very little	Responses	Mean
1	a. Memorizing facts, ideas, or methods from your courses and reading so that you can repeat them in pretty much the same form	912	758	500	177	2,347	1.98
2	b. Analyzing the basic elements of an idea, experience, or theory	986	829	416	116	2,347	1.86
3	c. Synthesizing and organizing ideas, information, or experiences in new ways	966	796	452	133	2,347	1.89
4	d. Making judgments about the value or soundness of information, arguments, or methods	863	755	518	211	2,347	2.03
5	e. Applying theories or concepts to practical problems or in new situations	908	737	509	193	2,347	1.99
6	f. Using information you have read or heard to perform a new skill	1,009	750	409	179	2,347	1.90

3. During this current semester, to what extent did this course help you develop in the following areas?



#	Question	Very Much	Quite a bit	Some	Very little	Responses	Mean
1	a. Writing clearly and effectively	703	579	479	219	1,980	2.11
2	b. Speaking clearly and effectively	665	534	462	281	1,942	2.18
3	c. Thinking critically and analytically	1,027	780	370	90	2,267	1.79
4	d. Solving numerical problems	523	343	356	348	1,570	2.34
5	e. Using computing and information technology	806	502	446	241	1,995	2.06
6	f. Working effectively with others	852	571	465	222	2,110	2.03
7	g. Learning effectively with others	904	662	423	166	2,155	1.93
8	h. Understanding myself	879	644	413	200	2,136	1.97
9	i. Understanding people of other racial and ethnic backgrounds	714	493	405	262	1,874	2.11
10	j. Developing a personal code of values and ethics	755	497	471	247	1,970	2.11
11	k. Contributing to the welfare of the community	494	374	402	381	1,651	2.41
12	I. Developing clearer career goals	795	500	408	262	1,965	2.07

4. Mark the box that best represents the extent to which you met the learning objectives of this course:

#	Answer	Response	%
1	Completely	1,137	50%
2	Adequately	985	43%
3	Minimally	147	6%
4	Not at all	24	1%
	Total	2,293	100%

5. Mark the box that best represents the extent to which this course challenged you to do your best work

7	7 - "Extremely Challenging"			1 - "Extremely Easy"		
#	Answer		Response	%		
7	7-Extremely Challenging		512	22%		
6	6		614	26%		
5	5		666	29%		
4	4		369	16%		
3	3		87	4%		
2	2		52	2%		
1	1-Extremely Easy		33	1%		
	Total		2,333	100%		

6. During this current semester, to what extent did this instructor, in this course, do the following?

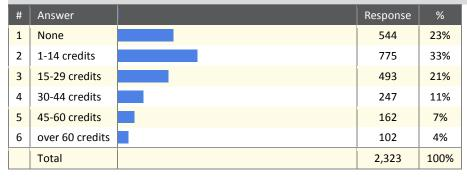
#	Question	Completely	Adequately	Minimally	Not at all	Responses	Mean
1	a. Explained the course requirements and learning objectives clearly	1,620	579	112	22	2,333	1.37
2	b. Clearly defined the grading criteria of the course	1,654	528	125	26	2,333	1.37
3	c. Gave assignments that were consistent with the course objectives	1,700	512	88	33	2,333	1.34
4	d. Gave assignments that contributed to my understanding of the subject	1,583	565	144	41	2,333	1.42
5	e. Connected subject matter to the real world	1,518	596	173	46	2,333	1.46
6	f. Used good examples to clarify points	1,564	545	166	58	2,333	1.45
7	g. Led discussions that were helpful to my learning	1,486	560	204	83	2,333	1.52
8	h. Was available to me when I needed assistance	1,594	558	145	36	2,333	1.41
9	i. Evaluated my work in ways that helped me learn	1,410	624	216	83	2,333	1.56
10	j. Provided feedback that gave me direction for improvement	1,438	602	198	95	2,333	1.55
11	k. Created a comfortable learning environment	1,568	573	136	56	2,333	1.43
12	I. Created an overall engaging learning experience	1,541	574	153	65	2,333	1.46

7. My overall rating of this instructor is:

#	Answer	Response	%
1	Outstanding	1,395	60%
2	Very good	652	28%
3	Satisfactory	208	9%
4	Unsatisfactory	68	3%
	Total	2,323	100%

8. Please provide comments about this instructor or course:

9. How many TOTAL credit hours have you earned at this college, not counting the courses you are currently taking?



10. Thinking about the current academic term how would you characterize your enrollment in this college?

#	Answer	Response	%
1	Full-time	1,546	67%
2	Part-time	777	33%
	Total	2,323	100%

11. My overall rating of this course is:

#	Answer	Response	%
1	Outstanding	975	42%
2	Very good	971	42%
3	Satisfactory	311	13%
4	Unsatisfactory	66	3%
	Total	2,323	100%

12. (Optional) Mark your sex.

#	Answer	Response	%
1	Male	694	31%
2	Female	1,556	69%
	Total	2,250	100%

13. (Optional) Mark your age.

#	Answer	Response	%
1	Under 18	374	17%
2	18 - 19	588	26%
3	20 - 21	294	13%
4	22 - 24	211	9%
5	25 - 29	261	12%
6	30 - 39	332	15%
7	40 - 49	133	6%
8	50 - 64	47	2%
9	65 +	4	0%
	Total	2,244	100%

14. (Optional) What is your ethnicity?

#	Answer	Response	%
1	Hispanic or Latino	787	36%
2	Not Hispanic or Latino	1,401	64%
	Total	2,188	100%

15. (Optional) What is your race? Mark one or more races that you consider yourself to be.

#	Answer	Response	%
1	American Indian or Alaska Native	53	3%
2	Asian	30	2%
3	Black or African American	82	4%
4	Native Hawaiian or Other Pacific Islander	29	2%
5	White	1,671	90%
	Total	1,865	100%